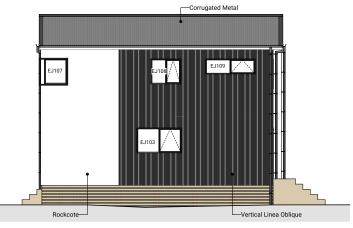




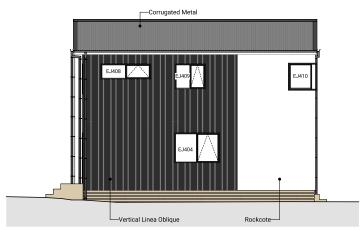




3 South West Elevation

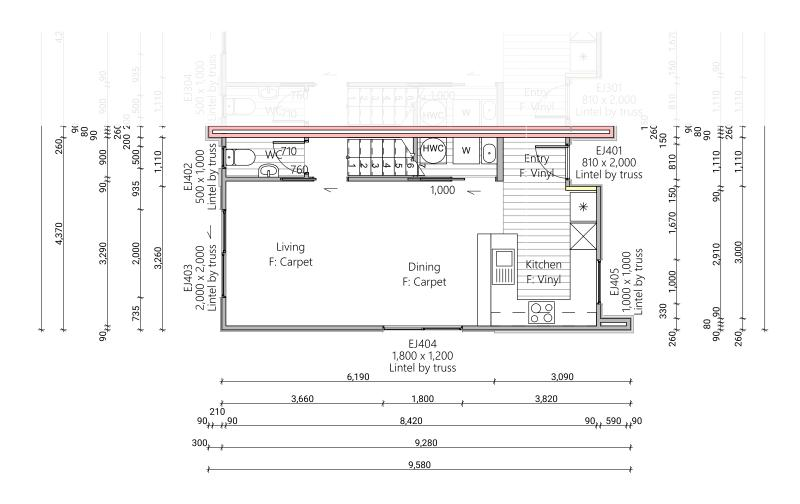


North West Elevation

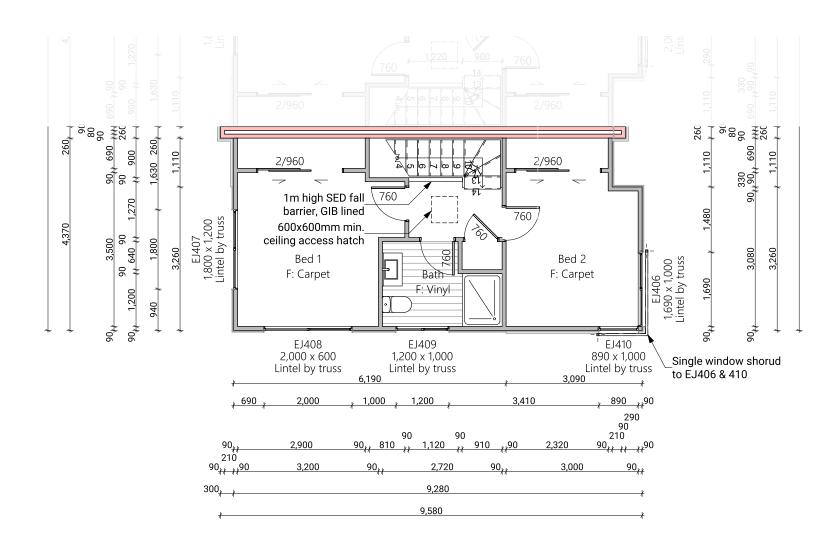


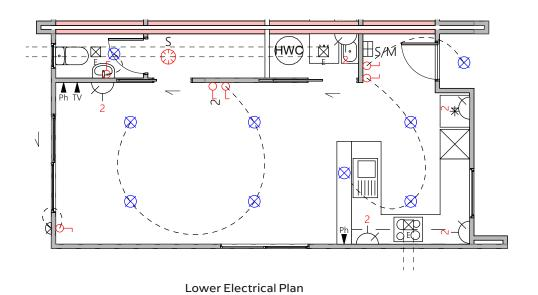
4 South East Elevation

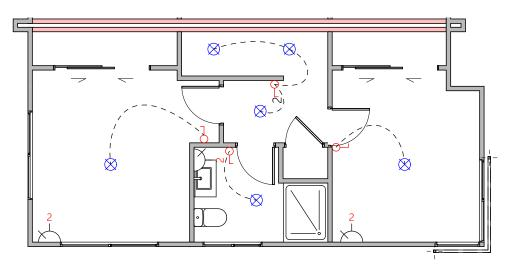
Lower Floor Area	loor Area 38.18m²	
Upper Floor Area	41.00m²	
Total Floor Area	79.18m²	



Lower Floor Area	oor Area 38.18m²	
Upper Floor Area	41.00m²	
Total Floor Area	79.18m²	

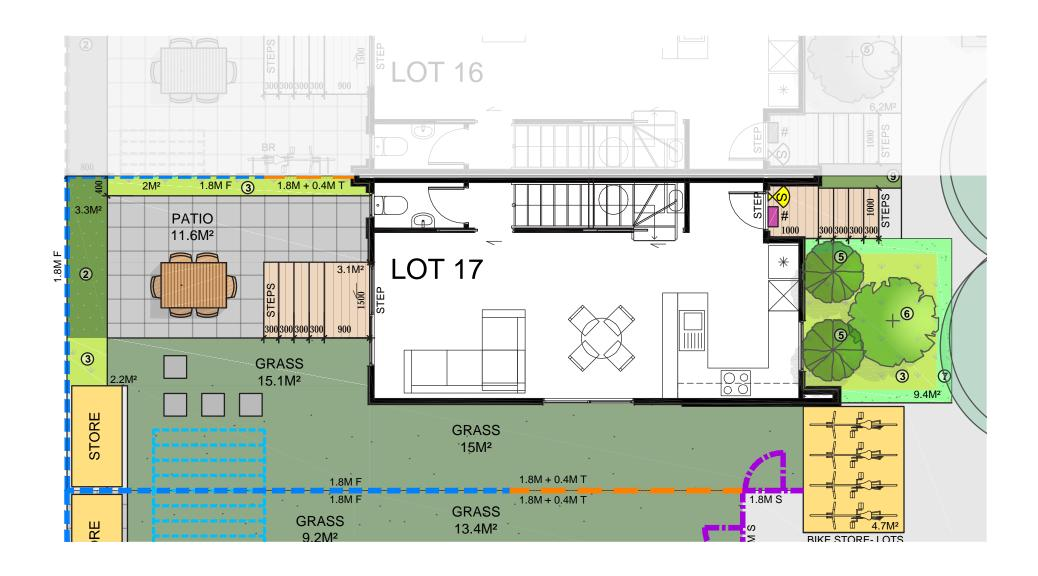




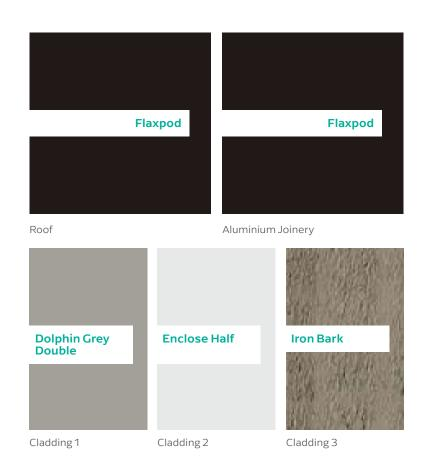


Upper Electrical Plan





	Product	Colour/Finish	
EXTERIOR LOT 17			
Roof	Colorsteel Corrugated	Flaxpod	
Fascia/Barge Boards	Colorsteel	Flaxpod	
Spouting	Colorsteel	Flaxpod	
Downpipes	Colorsteel Marley PVC Colour (if retention tank)	Flaxpod OR Ironsand	
Retention Tank (if required)	Thin Tanks NZ	Monument	
Soffits/Eaves	Painted	Wattyl Enclose Half	
Cladding 1	Linea Weatherboards (painted)	Wattyl Dolphin Grey Double	
Cladding 2	Board & Batten (painted)	Wattyl Enclose Half	
Cladding 3	Cedar – vertical (stained)	Wattyl Forestwood (Iron Bark)	
Concrete Letterbox	Painted	Wattyl Enclose Half	
Aluminium Joinery (with clear glass)	Powdercoated	Flaxpod	
(Residential Hardware to all aluminium	joinery is colour matched to joinery)		
Front Door	Vertical Groove	Flaxpod	
Front Door Handle	Residential Lever Hardware	Powdercoat finish matched to door	



All colour swatches are indicative only